

# Results for the First Three Months of 2008

Flughafen Wien Group





#### **Facts & Activities**

18.8 mill. passengers in 2007

**Share of transfer traffic in 2007: 31.9%** 

#### Vienna Airport plc

- Privatised in 1992
- Ownership structure since 2001:

20% City of Vienna

**20%** Province of Lower Austria

**60%** free float, thereof 10% employee trust

Excellent location as gateway to East European countries

Full-service airport provider (incl. ground handling)

#### **Working environment:**

 4.087 employees in the Flughafen Wien Group

High dividend yield



# **Highlights 2007**

Revenue: EUR 521.4 mill. + 12.4%

EBITDA: EUR 191.0 mill. + 12.6%

Net profit : EUR 87.7 mill. + 14.2%

after minority interests

Dividend per share: EUR 2.50 + 13.6%

Passengers: + 11.3%

(above European average of 6.5 %\*)

<sup>\*</sup> Source: ACI



# Highlights for 1-3/2008

Revenue 1-3/2008:	EUR 128.8 mill.	+	16.2%
-------------------	-----------------	---	-------

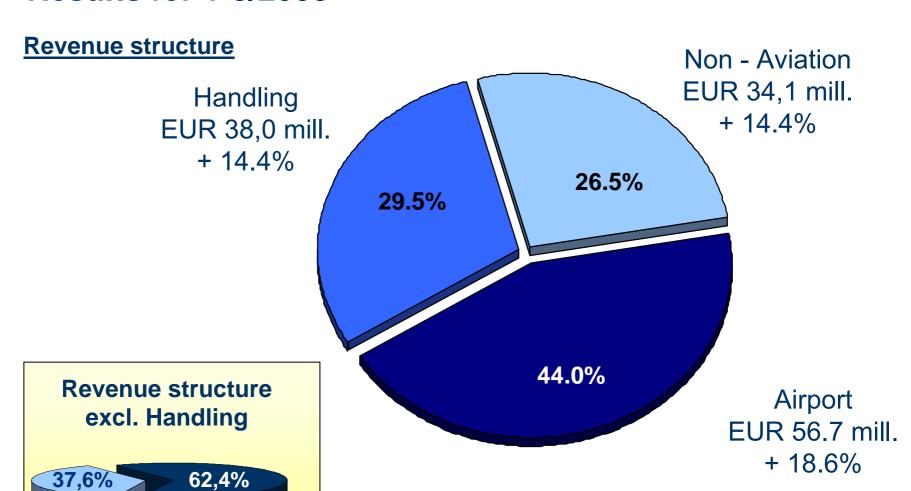


# **Results for 1-3/2008**

in EUR mill.	1-3/2008	1-3/2007	Change in %	
Revenue	128.8	110.8	+	16.2
Other operating income	2.3	1.9	+	21.6
Operating income	131.1	112.7	+	16.3
Operating expenses (excl. depr./amort.)	- 84,3	- 71.4	+	18.0
EBITDA	46.8	41.3	+	13.3
Depreciation and amortisation	- 17.1	- 16.3	+	4.6
EBIT	29.7	25.0	+	19.1
Financial results	- 2.7	-1.4	+	71.5
Profit before taxes (EBT)	27,1	23.5	+	15.0
Taxes	-6.3	-5.6	+	11.3
Minority interest	0.0	- 0.3	-	98.5
Net profit after minority interest	20.8	17.6	+	18,1



### **Results for 1-3/2008**





# **Results for 1-3/2008**

# Segment reporting

in EUR mill.	<b>1-3/2008</b> 1-3/2007		Change in %	
Airport				
Ext. segment revenue	56.7	47.8	+ 18.6	
Segment earnings (EBIT)	20.7	18.8	+ 10.4	
EBIT margin in %	32.3	34.2	n.a.	
<u>Handling</u>				
Ext. segment revenue	38.0	33.2	+ 14.4	
Segment earnings	3.8	1.8	+ 108.6	
EBIT margin in %	8.7	4.8	n.a.	
Non-Aviation				
Ext. segment revenue	34,1	29.8	+ 14.4	
Segment earnings	11.1	9.5	+ 17.4	
EBIT margin in %	22.6	21.7	n.a.	



# Investments 2008 – 2012 (excl. purchase of land)

	EUR mill.
Terminals	333
Apron, taxiways	40
Construction on the core zone	65
Security	64
Parking	28
Others	59
TOTAL	589

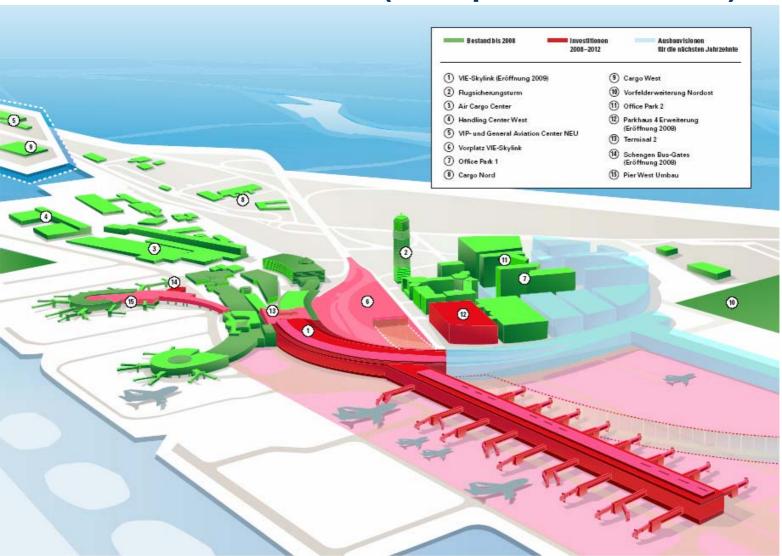


# Investments 2008 – 2012 (excl. purchase of land)





# Investments 2008 – 2012 (excl. purchase of land)





#### Traffic 1-3/2008

#### **Passengers:**

**4,296,149** (+ 16.4 %)

### **Transfer passengers:**

**1,315,282** (- 0.5 %)

#### **Movements:**

**63,413** (+ 12.3 %)

### MTOW (in tonnes):

**1,829,843** (+ 15.9 %)

### Cargo incl. trucking (in tonnes):

**67,048** (+ 6.5 %)





# Traffic 1-3/2008

Highlights for the first three months of 2008

Growth in traffic at VIE	+16.4%
Traffic to Middle East	+15.4%
Traffic to Eastern Europe	+ 28.7%
Passengers handled by low-cost carriers	+80.2%
Low-cost carriers as a % of total passengers	23.5%



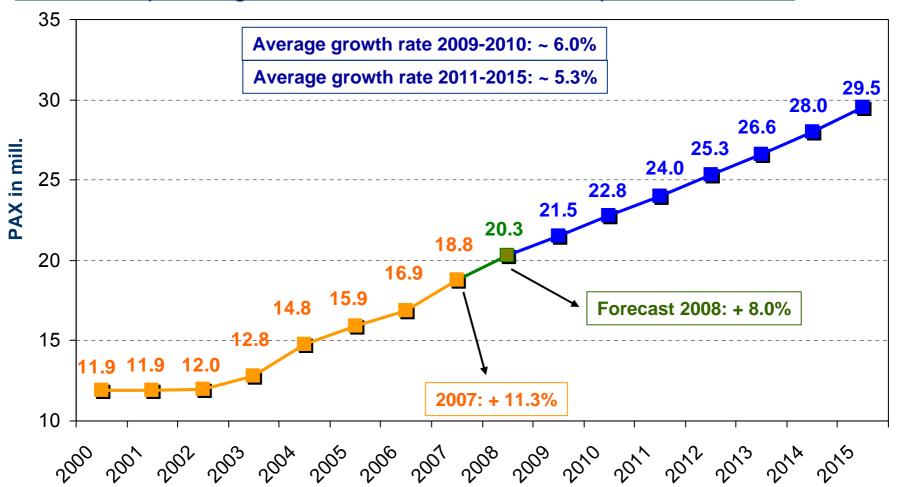
# Traffic 1- 5/2008

	1-4/2008	May 2008	1-5/2008	Forecast 2008
Passengers	5,973,345	1,840,859	7,814,204	
Change in %	+ 14.4	+ 13,2	+ 14.2	8%
MTOW (in tonnes)	2,474,631	687,052	3,161,683	
Change in %	+ 14.0	+ 8.8	+ 12.9	6%
Flight movements	86,039	23,446	109,485	
Change in %	+ 11.8	+ 5.9	+ 10.5	6%
Cargo incl. trucking (in tonnes)	88,633	20,968	109,601	
Change in %	+ 3.2	- 7.2	+ 1,0	



# **Long-Term Forecast**

Number of passengers at Vienna International Airport 2000 - 2015





# **Strategy**

### **Airport Segment**

➤ Goal: growth of 1% above European average

### **Handling Segment**

Goal: safeguard market share and quality standards

### **Non-Aviation Segment**

- Goal: significant increase in shops and gastronomy
- > Real estate development



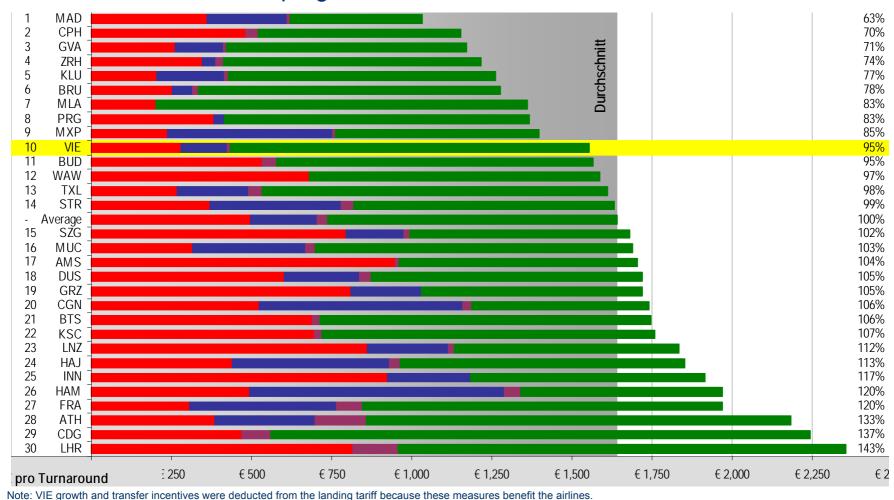
# Tariffs in Comparison\* \*Flights to all regions - all airlines - excl. security

#### Continuation of incentive programme

Infrastructure tariff

Parking tariff

Legend: Landing tariff



Passenger tariff



#### Tariffs 2008

# Major changes as of 1.1.2008

- 0.09% decrease in the landing charge, parking fee and airside infrastructure charge
- 1.04% decrease in the passenger service charge and landside infrastructure charge



# **Strategy**

#### **Handling Segment**

- Contracts were concluded in 2007, among others, with following customers:
  - Air Berlin
  - NIKI
  - SkyEurope
  - Easy Jet
  - Korean Air
  - Delta Air Lines
  - Saudi Arabian Airlines
- In January 2008 contracts were concluded with:
  - Lufthansa
  - Germanwings
- Market share 2007: 89.0 %
- Punctuality

Number **ONE** among European airports with comparable shares of transfers (Source: Association of European Airlines - AEA)



# **Strategy**

#### Non – Aviation Segment

#### **Terminal extension - Skylink:**

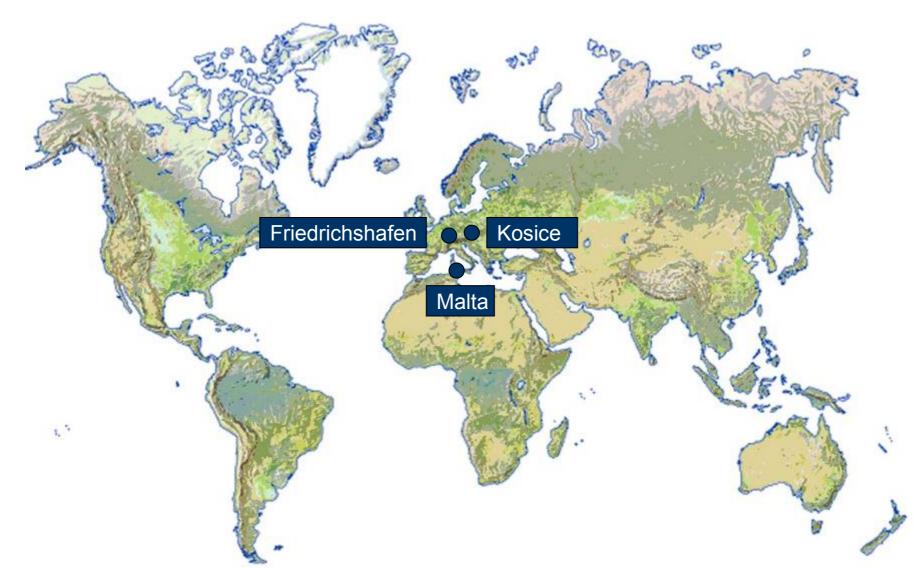
- Substantial increase in gastronomy and shop space beginning in 2009
- Start of tender process for 52 retail shops

	Existing space in 2007	Reduction in space from 2009 onwards	Additional space Skylink	Space 2009	Additional space in T2 and PWest	Space from 2010 onwards
Shopping / Gastronomy	11,000 m <sup>2</sup>	- 1,500 m <sup>2</sup>	9,600 m <sup>2</sup>	19,100 m <sup>2</sup>	2,500 m <sup>2</sup>	21,600 m <sup>2</sup>

- Office Park 2 completion in July 2007
- Office Park 3 acquisition of VIE World Trade Center in 2007



# **International Investments**





# International Investments Kosice Airport

Second largest airport in Slovakia 66% stake held by TwoOne Consortium since 25 October 2006

Location near borders of:

Poland - Ukraine - Hungary - Slovakia

443,448 passengers in 2007 (+29%)

Investment programme: ~EUR 11 mill.





# International Investments Malta Airport

# Owners

– Government of Malta: 20.0%

– Private investors:29.9%

VIE through 100% subsidiary10.1%

- MMLC (thereof VIE: 57,1%) 40.0%

2,970,830 passengers in 2007 (+10.4%)





# International Investments Friedrichshafen Airport

Flughafen Wien AG is the largest single shareholder with stake of 25.15%

Located near borders of: Germany - Austria - Switzerland

655,689 passengers in 2007 (- 0.3%)





# Results for the First Three Months of 2008

Flughafen Wien Group

